Kitsap 911 Executive Committee Meeting June 28, 2023 ~ 1:00 PM to 3:00 PM Via Zoom or in-person at Kitsap 911

AGENDA

1.	. Call to Order					
2.	Public Comment (limited to 2 minutes per speaker)					
3.	Additions to Agenda					
4.	e e					
5.	Approval of Payment of Claims- Fund 89822 (Operating Fund)	(Chair)				
	a. A/P Warrant Numbers 5690 through 5773					
	Total \$990,276.30 (Warrants #5744-5750 \$182,241.59 cancell	ed)				
	b. Payroll Dated: 05/26/2023, 06/09/2023 and 06/23/2023					
	Total: \$1,322,165.27					
	c. Use Tax: 05/01/2023-05/31/2023					
	Total: \$140.76					
6.	Ratification of Executed Contracts					
	None					
7.	Action Item					
	None					
0						
8.	Discussion Items					
	a. July and August Meeting Schedule					
9.	Staff Reports (time-permitting)					
).	a. LMR Project Update	(Peabody				
	b. Finance Report	(Rogers)				
	c. Staffing Report					
		(Jameson				
	d. Goals and Tech Projects Update	(Kirton/V				

- e. Emerging Issues
- 10. Good of the Order
- 11. Adjourn

(Peabody) (Rogers) (Jameson) (Kirton/Wecker) (Kirton)

Topic: Kitsap 911 Executive Committee Time: June 28, 2023 1:00PM Pacific Time (US and Canada)

Join Zoom Meeting https://us06web.zoom.us/j/87067478180?pwd=L0FYWjhWK0tzcDlacUlyMll3TDlSZz09

Meeting ID: 870 6747 8180 Passcode: 911 One tap mobile +12532050468,,87067478180#,,,,*911# US +12532158782,,87067478180#,,,,*911# US (Tacoma)

Dial by your location +1 253 205 0468 US +1 253 215 8782 US (Tacoma) +1 346 248 7799 US (Houston) +1 669 444 9171 US +1 719 359 4580 US +1 720 707 2699 US (Denver) +1 689 278 1000 US +1 301 715 8592 US (Washington DC) +1 305 224 1968 US +1 309 205 3325 US +1 312 626 6799 US (Chicago) +1 360 209 5623 US +1 386 347 5053 US +1 507 473 4847 US +1 564 217 2000 US +1 646 558 8656 US (New York) +1 646 931 3860 US Meeting ID: 870 6747 8180 Passcode: 911 Find your local number: https://us06web.zoom.us/u/kPrvKjGb



Kitsap 911 Executive Committee Meeting of May 24, 2023

The Kitsap 911 Executive Committee met via a virtual Zoom meeting and in-person at Kitsap 911. Present were Director Dusty Wiley (Chair), Director David Ellingson, Director Joe Deets, Director Greg Wheeler, Executive Director Richard Kirton, Finance Manager Steve Rogers, Technical Systems Manager Brandon Wecker, Radio Program Manager Scott Peabody, and Administrative Specialist Stephanie Browning.

Guests: William Mullins

Absent:, Director John Gese, Strategic Advisory Board Chair Chief Ron Harding, Strategic Advisory Vice Chair Jim Gillard, Legal Counsel for Kitsap 911 Ken Bagwell, Deputy Director Maria Jameson-Owens

Call to Order. Chair Dusty Wiley called the meeting to order at 1300.

Public Comment: None

Additions: None

Approval of Minutes 04/26/2023:

Director David Ellingson made a motion to approve minutes from 04/26/2023. Motion was seconded by Director Joe Deets. Motion Passed.

Approval of Payment of Claims-Fund 89822:

Director David Ellingson moved approval of A/P 5621 through 5689 Total \$632,875.81 Payroll dated 04/28/2023 and 05/12/223 Total \$884,297.06 Used Tax 04/28/2023-04/30/2023 Total \$42.03 Motion was seconded by Director Dusty Wiley. Motion Passed.

Ratification of Executed Contract:

K911-069 Bainbridge Island Resolution #03-2023 transfer its interest in equipment located on leased property on Mandus Olson Road with Bainbridge Island School District, Termination 2095- Executive Director Richard Kirton said for many years Bainbridge Island maintained their own sub frequencies on our radio systems and as a part of the Emergency Communications project we transferred Kitsap 911 owning and maintaining the infrastructure and all of the frequencies for our VHF system. A few weeks ago, ownership of the tower and the lease with Bainbridge Island school district transferred over to Kitsap 911.

Director David Ellingson made a motion to ratify contract K911-069 with Bainbridge Island School District. Motion was seconded by Director Joe Deets. Motion Passed.

Action Items:

2024 Operating Budget- Finance Manager Steve Rogers presented the summary of the 2024 Budget. Highlighted items are the following:

*Projecting a 2% increase on sales tax 1. *Line 18 is the shared building expenses with DEM and assumes they will be moving out of the facility at the end of the year. *Labor cost increase of 7% mostly due to COLA and Step Increases

*Line 68/69 computer software cost increase.

*Lease amounts increase about 5% and expected

*Line 95 is new line item and State Auditors Office (SAO) is requiring differentiating between SBITA and non SBITA software which is a lease owned software. We are still in the processes of implementing this. *Overall, 9.21% increase.

*Agency allocations are in the same formats and calculations same formula.

*Due to growth and demand on Administrative and Technical group added new positions and requested an addition of 2.5 FTE to authorized position lists.

Mr. Kirton said if you have any feedback please email to both him and Steve Rogers. They will present to the Board of Directors on the June 6th meeting.

Discussion Items: None

Staff Reports:

LMR Project Update

Scott Peabody presented the current progress. A few items of interest, the microwave systems installation of equipment has been taking place at the sites. We are in the license process and about 30 days before we can get the licenses and test the radios. Good news completing during the best part of the year. For the Radio Project still working through the RFP evaluation and need to finish the field demos on the Fire portable radios. Once completed will present the Radio Steering Committee findings to the Strategic Advisory Board (SAB) following the same process done for the microwave. Once we have a recommendation we will bring forward to the Board of Directors when we can schedule a meeting. Mr. Kirton added in between the SAB and Board presentation we will present the details to the Executive Committee so everyone is comfortable with the recommendation.

Finance Report

Finance Manager Steve Rogers reported our financial position as of April 30, 2023 (attached in agenda packet). Things are right where we anticipated with revenues and expenditures. No reserves used to date, and the risks remain the same.

Staffing Report

Richard Kirton reported as of today, Kitsap 911 is 8 people short in operations. There are 8 call takers in floor training and 5 in law dispatch training. New hires interviews are taking place this week for the August class. The plan is to hire four. Admin and Technical groups are fully staffed.

Goals Update

Technical Systems Manager Brandon Wecker reported on the 2023 Projects and Status.

2019-12 Support RMS/JMS replacement- Kitsap 911 has been working with Kitsap County on their Hexagon statement of work. Kitsap 911 worked with them to deploy the software and our COPLOGIC service contract will be ended at the end of July.

2019-3 Replace UPS System-This replaces the building UPS system here at Kitsap 911. Work has begun on RFP and finishing final touches before sending it out for responses.

2021-6 Closest Unit Dispatch Changes Gears- This project is to update all the run cards for closest unit for changing gears. Kitsap 911 worked with vendor to find out what was determine issues with changing gears and AVL location. This delayed the start of this project. This has now been narrowed down to a shared crew and in process to validating and take to vendor and developer for a fix.

2022-9 Replace Security System- This is for the CCTV system and card access for the building. The new cameras have been cut over to, preliminary work done for the badge system and issued new badges for specific areas and new badge readers in place. A schedule will come out for the other replacements.

2022-12 MCT Replacement- This project is to replace all MCT. MCT are being imagined in the classroom right now. During this time the help desk is working diligently to get them out to the field as quickly as possible.

2023-15 Office and MDM- This replaces the mobile devise software on all phones and laptop. This will be rolled out to all android devises next week and then apple.

2023-16 Upgrade Accounting Software- This project was to move the accounting software to cloud base and was started in the fall and completed in quarter one in 2023.

2023-19 Offsite Backup Enhancements- This is to improve our offsite backup of critical systems and evaluate cold store options of the data. Evaluation of what items to store has begun and locations.

Director Ellingson asked if there is anything on the horizon with AI applications that might be useful to Kitsap 911 to facilitate and making peoples job easier and more efficient. Mr. Wecker said at the last Hexagon conference he attended was using AI and what might be connected, it was rally an introduction at the time. He can see how we could use it with CAD and will be attending Hexagon conference in June and will report back.

Emerging Issues-

Mr. Kirton said to tag on to the last conversation we are seeing AI emerging as an automatic call screener for non-emergency lines and being testing in some places and as a QA.

Mr. Kirton said a few months ago we brought forward a request and you authorized to replace the current fleet of response vehicles. Part of this was standardize the models and we replace with Kitsap 911 funds Some agencies had new MCT that were not ready to be replaced so we set aside a portion of the allocation to cover those MCT when they hit end of life. We established a few precedence in the motion, one was the replacement of existing MCT and reaffirm Kitsap 911 funding primary response vehicles and agencies funding non-primary response vehicles. Part of the replacement question is we established that agencys when they expand their fleet add a new officer or fire engine they are responsible for the first initial purchase of MCT and then Kitsap 911 subject to Board approval would fund the replacement. We are working on a Governing Directive and plan to bring forward to the June Board meeting for discussion and hopefully adoption.

For the next Board of Director meeting Kitsap 911 staff will bring forward the 2024 Budget, the Governing Directive, and regular Executive Committee and Staffing reports. Mr. Kirton asked if there was anything else they would like added. No additions were made.

Mr. Kirton reported the WA State telecommunicator certification board continues to move forward and there is nothing so far that Kitsap 911 will need to make changes to their training model.

Good of the Order-

Mr. Kirton said to continue our multiyear streak Kitsap 911 has a WA State Telecommunicator of the Year and Sheila Ring will receive her award at the conference in October. Director Ellingson asked that she attends the June 6th meeting so she can be recognized.

Director Ellingson wished everyone a Happy Memorial Day.

Adjournment 13:24

The next regular meeting of the Kitsap 911 Executive Committee will be June 28, 2023

ACCOUNTS PAYABLE Warrants 5690-5708 As Of: 05/23/2023

Time: 13:03:56 Date: 05/19/2023 1

Page:

Accts					
Pay #	Received	Date Due	Vendor	Amount	Memo
6672	05/12/2023	05/23/2023 154	ABM JANITORIAL SERVICES	426.72	Aoril 2023 Additional Janitorial Services
6673	05/17/2023	05/23/2023 157	ADCOMM ENGINEERING LLC	332.50	FCC Licensing Services 04/30/23
6674	05/10/2023	05/23/2023 165	BUSINESS TELECOM PRODUCTS, INC.	256.51	2022-1212
6675	05/19/2023	05/23/2023 322	CENTURYLINK, BUSINESS SERVICES	6.06	04.04.23-05.03.23
6676	05/17/2023	05/23/2023 551	CH2O, INC.	270.27	Labor for Glycol Installation-2023-05
6677	05/18/2023	05/23/2023 174	CITY OF BREMERTON UTILITY BILLING	660.54	04.03.23-05.01.23
6678	05/18/2023	05/23/2023 470	COMCAST	512.78	05.18.23-06.17.23
6679	05/15/2023	05/23/2023 182	COSTCO WHOLESALE MEMBERSHIP	120.00	2023 Annual Membership Renewal
6680	05/10/2023	05/23/2023 190	DELL MARKETING L.P.	206,762.63	2023-0414 VXRails and Vmware Licensing
6681	05/18/2023	05/23/2023 370	DEPT OF LABOR & INDUSTRIES	89.70	2023 Boiler Inspection
6682	05/12/2023	05/23/2023 555	EVERGREEN HEALTH	1,226.75	04.01.23-04.30.23
6683	05/15/2023	05/23/2023 585	JUSTICE SYSTEMS CORPORATION	50,903.58	April 2023 Security System Milestone Payment
6685	05/16/2023	05/23/2023 225	OFFICE DEPOT	288.93	2023-0508 and 2023-0512
6686	05/18/2023	05/23/2023 235	PHILLIPS 66 CO/SYNCB	264.28	Current Statement Balances as of 05/18/23
6684	05/15/2023	05/23/2023 436	PRINTING SERVICES, INC	442.26	Business Cards and Envelopes
6687	05/18/2023	05/23/2023 241	PUGET SOUND ENERGY	63.57	Mandus Olsen
6688	05/18/2023	05/23/2023 457	SHELL SMALL BUSINESS	50.05	Current Balance as of 05/18/23
6689	05/15/2023	05/23/2023 273	TPSC	120,413.30	June 2023 Medical
6690	05/18/2023	05/23/2023 264	VERIZON WIRELESS	15,243.81	04/11-05/10/23
			Report Total:	398,334.24	

STATE OF WASHINGTON - COUNTY OF KITSAP

I, the undersigned, do hereby certify under penalty or perjury that the materials have been furnished, the services rendered, the labor performed as described herein, and that the claims are just, due and unpaid obligations against Kitsap 911, and that I am authorized to authenticate and certify said claims.

APPROVED BY AUDITING OFFICER		05/19/2023
	Shar 10g	03/19/2023
ATTACHED DOCUMENTS ARE ORIGINALS AND CERTIFIED BY	Stephanie Browning	05/19/23
EXECUTIVE COMMITTEE CHAIR	white initial	6-23-23
	b &	v

ACCOUNTS PAYABLE Warrants #5709-5722 As Of: 05/31/2023

Time: 06:55:24 Date: 05/30/2023 1

Page:

Accts Pav #	Received	Date Due	Vendor	Amount	Memo
6699		05/31/2023 172	CENTURYLINK	-	05/16-06/16/23
6700	05/24/2023	05/31/2023 324	CINTAS FIRE 636525	444.72	2023-0515 Fire Alarm Repairs
6701	05/19/2023	05/31/2023 587	DISPLAYNOTE TECHNOLIGIES LIMITED	1,530.00	2023-0510 DisplayNote Launcher License
6702	05/26/2023	05/31/2023 201	GTP ACQUISITION PARTNERS I LLC	4,852.14	View Park Tower Rental
6706	05/19/2023	05/31/2023 570	HIS HANDS MAINTENANCE	546.00	Irrigation Repairs
6703	05/26/2023	05/31/2023 207	INTERGRAPH CORPORATION	14,147.33	Xalt Inteface 50% upon execution of SOQ
6707	05/24/2023	05/31/2023 240	JEFFERSON COUNTY PUD #1	168.61	04/12-5/07023
6713	05/26/2023	05/31/2023 376	KITSAP COUNTY I.S. DEPT	15,290.51	May 2023
6704	05/31/2023	05/31/2023 366	LEXISNEXIS CLAIMS SOLUTIONS INC.	3,355.20	Kitsap 911 Monthly Payment COPLOGIC (JUNE 2023)
6705	05/25/2023	05/31/2023 218	LOWE'S BUSINESS ACCOUNT	183.29	2023-0418 and 2023-0428
6708	05/05/2023	05/31/2023 535	SPRINGBROOK HOLDING COMPANY, LLC	1,100.00	Annual Report Review Services
6709	05/18/2023	05/31/2023 411082	TAYLOR, RACHAEL E	52.00	Travel Reimbursement for LRI Conference Yakima
6710	05/24/2023	05/31/2023 411082	TAYLOR, RACHAEL E	184.00	Travel Reimbursement for APCO Staffing Crising VA
6711	05/24/2023	05/31/2023 264	VERIZON WIRELESS	1,180.15	04/11-05/10/23
6712	05/23/2023	05/31/2023 400	WASHINGTON STATE CHAPTER OF APCO	636.00	APCO Spring Forum. R. Kirton and C. Law
			Report Total:	46,904.23	

STATE OF WASHINGTON - COUNTY OF KITSAP

I, the undersigned, do hereby certify under penalty or perjury that the materials have been furnished, the services rendered, the labor performed as described herein, and that the claims are just, due and unpaid obligations against Kitsap 911, and that I am authorized to authenticate and certify said claims.

APPROVED BY		05/30/2023
AUDITING OFFICER	Star Roz	05/30/2023
ATTACHED DOCUMENTS ARE ORIGINA	LS	
AND CERTIFIED BY	Stephanie Brownina	05/30/2023
EXECUTIVE COMMITTEE CHAIR		

ACCOUNTS PAYABLE

Warrants #5723-5755

As Of: 06/13/2023

Time: 07:49:55 Date: 06/12/2023 1

Page:

Accts					
Pay #	Received	Date Due	Vendor	Amount	Memo
6724	06/06/2023	06/13/2023 154	ABM JANITORIAL SERVICES	1,517.26	April 2023 Janitorial Services
6725	06/06/2023	06/13/2023 154	ABM JANITORIAL SERVICES	1,517.26	May 2023 Janitorial Services
6726	06/07/2023	06/13/2023 412	ALL ABOUT TRANSMISSIONS & AUTO		2023-0526
6727	06/07/2023	06/13/2023 479	AT&T MOBILITY LLC	349.43	04/20-05/19/23
6728	06/06/2023	06/13/2023 166	CALEA	3,695.00	2023 Annual Continuation Fee
6729	05/31/2023	06/13/2023 167	CDW GOVERNMENT	476.66	2023-0518c ADOBE License for Maria and Scott
6731	05/31/2023	06/13/2023 483	CONNECTWISE	2,194.92	06/01-06/30/2023
6732	06/01/2023	06/13/2023 190	DELL MARKETING L.P.	5,346.47	2023-0526c
6760	05/31/2023	06/13/2023 411084	DONLEY, JAMIE P	149.86	Travel reimbursement
6733	05/31/2023	06/13/2023 564	DOORDASH INC	360.00	05/30/23 Monthly DashPass Subscription
6734	05/31/2023	06/13/2023 564	DOORDASH INC	808.70	Expense Meals
6735	06/01/2023	06/13/2023 579	EADIE KALTENBACHER	12,750.00	May 2023
6736	06/02/2023	06/13/2023 198	FEDEX	41.57	June 2, 2023 Statement
6737	06/06/2023	06/13/2023 570	HIS HANDS MAINTENANCE	993.72	June 2023 Landscaping Services
6738	06/02/2023	06/13/2023 204	HOLADAY PARKS, INC.	3,632.05	Replace Failed Chilled Water Line Gasket
6730	06/01/2023	06/13/2023 588	JOSEPH P BLASCHKA JR, DBA CEJA ENGINEERING CO	2,800.00	Radio Engineering Services
6739	06/07/2023	06/13/2023 210	KELLEY IMAGING	254.84	06/15-07/14/2023
6740	05/15/2023	06/13/2023 210	KELLEY IMAGING	242.70	04/15-05/14/2023
6741	05/26/2023	06/13/2023 407447	LAPLANTE , KHRISTOPHER D	96.90	Travel Expense Reimbursement
6742	06/08/2023	06/13/2023 561	LUMEN, LEVEL3 COMMUNICATIONS LLC	1,345.94	06/01-06/30/23
6744	05/31/2023	06/13/2023 519	NATIONAL TESTING NETWORK	230.00	May 2023 ECOMM Testing
6745	05/31/2023	06/13/2023 507	NORTHWEST OPEN ACCESS NETWORK	312.00	May 2023
6746	05/31/2023	06/13/2023 232	PENINSULA LIGHT CO.	76.27	04/15-05/15/23
6747	05/31/2023	06/13/2023 233	PENINSULA SERVICES	40.00	CD#104786 (05/19/23)
6748	06/08/2023	06/13/2023 235	PHILLIPS 66 CO/SYNCB	134.32	Current Statement Balance as of 06/08/23
6743	05/18/2023	06/13/2023 436	PRINTING SERVICES, INC	131.04	Business Cards
6749	06/07/2023	06/13/2023 241	PUGET SOUND ENERGY	13,588.94	June 2023 Electrical
6750	06/06/2023	06/13/2023 462	RACOM CORPORATION	167,015.71	10% completion fo Detailed Design for Microwave
					Radio System
6751		06/13/2023 245	SELECT ADVANTAGE	775.00	May 2023 911 Dispatcher Assessment Services
6752	06/01/2023	06/13/2023 457	SHELL SMALL BUSINESS	2.61	Current Interest
6753		06/13/2023 496	SMARSH INC	593.97	Capture and Archive and Onboarding 05/23-12/10/23
6754		06/13/2023 249	SPOK, INC.		06/01-06/30/23
6755		06/13/2023 447	STAR MICROWAVE		2023-0404B
6756		06/13/2023 311	T-MOBILE	10.62	04/21-05/20/23
6758		06/13/2023 482	US BANK		05.25.2023 StatementTravel 2 Card
6759	06/07/2023	06/13/2023 163	WM CORPORTATE SERVICES INC	545.95	05/01-05/31/23

223,169.90

ACCOUNTS PAYABLE

Time:	07:49:55	Date:	06/12/2023
		Page:	2

As Of: 06/13/2023

Kitsap 911

Accts

Pay # Received Date Due

Vendor

Amount Memo

STATE OF WASHINGTON - COUNTY OF KITSAP

I, the undersigned, do hereby certify under penalty or perjury that the materials have been furnished, the services rendered, the labor performed as described herein, and that the claims are just, due and unpaid obligations against Kitsap 911, and that I am authorized to authenticate and certify said claims.

APPROVED BY	\neg	\bigwedge	\frown	06/12/2023
AUDITING OFFICER	Star	Roz		06/12/2023
ATTACHED DOCUMENTS ARE ORIGINALS			U	
AND CERTIFIED BY	Stonhi	anie Brownin	a	06/12/2023
EXECUTIVE COMMITTEE CHAIR			9	

ACCOUNTS PAYABLE

Warrants # 5756-5773 As Of: 06/21/2023 Time: 07:17:49 Date: 06/20/2023 Page: 1

Accts Pay #	Received	Date Due	Vendor		Amount	Memo
6761	06/14/2023	06/21/2023 154	ABM JANITORIAL SERVICES		480.06	May 2023 Extra Janitoral Days
6762	06/09/2023	06/21/2023 573	BAGWELL LAW PLLC			05.01-05.31.2023
6763	06/15/2023	06/21/2023 172	CENTURYLINK		112.40	206.780.8056 June 2023
6764	06/16/2023	06/21/2023 470	COMCAST		512.78	06.18.23-07.17.23
6765	06/02/2023	06/21/2023 190	DELL MARKETING L.P.		291.20	2023-0509
6766	06/12/2023	06/21/2023 376	KITSAP COUNTY I.S. DEPT		15,290.51	June 2023
6767	06/12/2023	06/21/2023 366	LEXISNEXIS CLAIMS SOLUTION	S INC.	3,355.20	Kitsap 911 Monthly Payment Coplogic (July)
6768	06/12/2023	06/21/2023 225	OFFICE DEPOT		62.07	2023-0605A
6769	06/13/2023	06/21/2023 235	PHILLIPS 66 CO/SYNCB		134.32	Reprint Check from 06/13/23
6770	06/13/2023	06/21/2023 436	PRINTING SERVICES, INC		131.04	Reprint check from batch 06/13/2023
6771	06/13/2023	06/21/2023 241	PUGET SOUND ENERGY		13,588.94	Reprint from 06/13/23 Batch
6772	06/13/2023	06/21/2023 462	RACOM CORPORATION		167,015.71	Reprint from batch 06/13/2023
6773	06/13/2023	06/21/2023 245	SELECT ADVANTAGE		775.00	Reprint from 06/13/23 Batch
6774	06/13/2023	06/21/2023 457	SHELL SMALL BUSINESS		2.61	Reprint from 06/13/23 Batch
6775	06/13/2023	06/21/2023 496	SMARSH INC		593.97	Reprint from 06/13/23 Batch
6776	06/13/2023	06/21/2023 289	SOUTH KITSAP FIRE & RESCUE		6,579.54	South Kitsap School District Split Aug 2022-July 2024
6777	06/12/2023	06/21/2023 252	STRUCTURED		9,290.38	Shortel 1 year Annual Maintenance Renewal
6778	06/09/2023	06/21/2023 273	TPSC			July 2023 Medical
				Donort Total	221 067 02	


Report Total:

321,867.93

STATE OF WASHINGTON - COUNTY OF KITSAP

I, the undersigned, do hereby certify under penalty or perjury that the materials have been furnished, the services rendered, the labor performed as described herein, and that the claims are just, due and unpaid ob igations against Kitsap 911, and that I am authorized to authenticate and certify said claims.

APPROVED BY AUDITING OFFICER ATTACHED DOCUMENTS ARE ORIGINALS AND CERTIFIED BY EXECUTIVE COMMITTEE CHAIR





Kitsap 911 Affidavit For Payroll Issue

05/26/2023

Pay Period:

05/08/2023 to

to 05/21/2023

Pay Detail - FD00822					
Item	Amount				
Net Payroll	\$ 225,322.68				
941 Tax (Withholding, Social Security & Medicare)	88,127.22				
Unemployment	614.69				
Labor & Industries	1,453.75				
PFMLA	2,553.24				
PERS 2 & PERS 3	55,565.76				
Washington State Deferred Comp	1,961.14				
Mission Square Deferred Comp and Roth IRA	3,459.09				
AFLAC	578.61				
Guild Dues	1,732.50				
Total Payroll	\$ 381,368.68				

Healthcare & Other Benefits/Deductions - Paid from Accounts Payable or by EFT							
Item	Employee Portion	Kitsap 911 Portion		Total			
Health Insurance	\$ 2,188.83	\$ 43,620.41	\$	45,809.24			
Dental Insurance	155.72	3,330.12		3,485.84			
Life Insurance	159.12	328.30		487.42			
Total Health Care & Other Benefits/Deduction	\$	49,782.50					

I, the undersigned, do hereby certify that the payroll for the period listed above is just, true and correct; that the persons whose names appear thereon actually performed labor; that the amounts are actually due and unpaid, and the salary warrants and related benefits warrant shall be issued.

Payroll Amount Approved:	\$ 431,151.18
Transferred to Payroll Account	\$ 381,368.68
Ster Roz	05/23/2023
Prepared By (Kitsap 911)	DATE
hg	05/23/2023
Authorized Signature (Kitsap 911)	DATE
geology wields	<u>6-23-23</u>
Executive Committee Chair	DATE
	12



Kitsap 911 Affidavit For Payroll Issue

06/09/2023

Pay Period:

05/22/2023 to 06/04/2023


Pay Detail - FD00822				
Item	Amount			
Net Payroll	\$ 236,619.00			
941 Tax (Withholding, Social Security & Medicare)	92,599.12			
Unemployment	652.07			
Labor & Industries	1,470.10			
PFMLA	2,682.47			
PERS 2 & PERS 3	58,339.18			
Washington State Deferred Comp	1,960.54			
Mission Square Deferred Comp and Roth IRA	3,720.21			
AFLAC	578.61			
Guild Dues	1,762.50			
Total Payroll	\$ 400,383.80			

Healthcare & Other Benefits/Deductions - Paid from Accounts Payable or by EFT					
Item	Employee Portion	Kitsap 911 Portion		Total	
Health Insurance	\$ 2,227.93	\$ 44,679.79	\$	46,907.72	
Dental Insurance	158.33	3,400.61		3,558.94	
Life Insurance	159.13	332.99		492.12	
Total Health Care & Other Benefits/Deduction	\$	50,958.78			

I, the undersigned, do hereby certify that the payroll for the period listed above is just, true and correct; that the persons whose names appear thereon actually performed labor; that the amounts are actually due and unpaid, and the salary warrants and related benefits warrant shall be issued.

Payroll Amount Approved: Transferred to Payroll Account

Stephanie Browning	
Prepared By (Kitsap 911)	
Authorized Signature (Kitsap 911)	
Kuster 1 Diller	
Executive Committee Chair	
Ducter Deller	

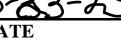


451,342.58

400,383.80

\$

\$





Kitsap 911 Affidavit For Payroll Issue

06/23/2023

Pay Period:

06/05/2023 to

to 06/18/2023

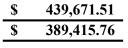
Pay Detail - FD00822				
Item	Amount			
Net Payroll	\$ 231,302.77			
941 Tax (Withholding, Social Security & Medicare)	89,626.48			
Unemployment	622.88			
Labor & Industries	1,507.57			
PFMLA	2,609.81			
PERS 2 & PERS 3	56,024.45			
Washington State Deferred Comp	1,942.46			
Mission Square Deferred Comp and Roth IRA	3,453.23			
AFLAC	578.61			
Guild Dues	1,747.50			
Total Payroll	\$ 389,415.76			


Healthcare & Other Benefits/Deductions - Paid from Accounts Payable or by EFT					
Item	Employee Portion	Kitsap 911 Portion		Total	
Health Insurance	\$ 2,147.83	\$ 44,119.93	\$	46,267.76	
Dental Insurance	151.42	3,353.84		3,505.26	
Life Insurance	159.12	323.61		482.73	
Total Health Care & Other Benefits/Deduction	\$	50,255.75			

I, the undersigned, do hereby certify that the payroll for the period listed above is just, true and correct; that the persons whose names appear thereon actually performed labor; that the amounts are actually due and unpaid, and the salary warrants and related benefits warrant shall be issued.

Payroll Amount Approved: Transferred to Payroll Account

red By (Kitsap 911) Authorized Signature (Kitsap 911 Executiv Chair





Έ Έ



Combined Excise Tax Return

604-008-144 **KITSAP 911 PUBLIC AUTHORITY**

Filing Period: May 31, 2023

Due Date: June 26, 2023

Filing Frequency: Monthly

State Sales and Use

Tax Classification	Gross Amount	Deductions	Taxable Amount	Tax Rate	Tax Due
Use Tax	1,530.00	0.00	1,530.00	0.065000	99.45
			Total State Sa	les and Use	99.45

Local City and/or County Use Tax/Deferred Sales Tax

Location	Taxable Amount	Tax Rate	Tax Due
1801 - BREMERTON	1,530.00	0.027000	41.31
	Total Local City and/or County Use Tax/Deferred	l Sales Tax	41.31

Total Tax	140.76
Subtotal	140.76
Total Amount Owed	140.76

Prepared By:	Steve Rogers	
E-Mail Address:	srogers@kitsap911.org	
Submitted Date:	6/14/2023	
Confirmation #:	0-033-871-071	
Payment Type:	Bank Account (ACH Debit)	
Amount:	\$140.76	
Effective Date:	6/26/2023	
	Prepared by: <u>Star Rog</u> Steve Rogers, Finance Manager	Date:06/14/2023
	Reviewed by:	Date:
	Richard Kirton, Executive Director	
	Approved by:	Date: ord, 3
	Executive Committee Board Member	

Executive Committee Board Mem

Executive Summary Kitsap 911 Board of Directors

<u>Summary</u>: For the year-to-date period ended May 31, 2023 (41.67% of the year elapsed), revenues were above, and operating expenditures were below expectations.

<u>Revenues</u>: As of May 2023, we have received approximately \$8.0M (42.42%) of projected annual revenues, exceeding our year-to-date forecast of \$7.7M (40.74%) by approximately \$316K (1.68%).

Revenues	Expected	Actual	Variance	
Sales Tax 1	\$2.65 M	\$2.79 M	\$0.14 M	
Sales lax l	40.08%	42.12%	2.04%	
Sales Tax 2	\$2.65 M	\$2.79 M	\$0.14 M	
	40.08%	42.12%	2.04%	
Fundamentary	\$1.11 M	\$1.11 M	\$0.01 M	•
Excise Tax	42.31%	42.61%	0.30%	
Other Devenues	\$1.26 M	\$1.30 M	\$0.04 M	
Other Revenues	42.31%	43.57%	1.26%	
Total Revenue	\$7.67 M	\$7.98 M	\$0.32 M	
	40.74%	42.42%	1.68%	

We have received approximately \$5.6M (42.12%) in total sales tax revenues, which was above our year-to-date forecast of \$5.3M (40.08%) by approximately \$270K (2.04%). Total sales tax revenues are divided evenly on the table above between our two 1/10th of 1% allocations, each receiving \$2.8M year-to-date.

We have received approximately \$1.1M (42.61%) of the total projected excise tax revenues, which was in-line with our year-to-date forecast of \$1.1M (42.31%), above expectations by approximately \$8K (0.30%).

Other revenues received were \$1.3M (43.57%), which was in-line with our year-to-date forecast of \$1.3M 34.62%), over expectations by approximately \$37K (1.26%). For May 2023, the variance from budget was due to lower than anticipated user agency fee receipts, partially offset by a catch-up payment received from one of our tower lease tenants.

Operating Expenditures: As of May 2023, we have expended approximately \$6.3M (45.66%) of our total operating expenditures appropriation, which was under our year-to-date expectation of \$6.5M (47.25%) by approximately \$218K (1.59%).

Operating Expenditures	Expected	Actual	Variance	
Operating Salaries & Reposite	\$4.96 M	\$4.91 M	\$0.05 M	
Operating Salaries & Benefits	44.59%	44.09%	0.50%	
Operating New Labor	\$1.52 M	\$1.36 M	\$0.16 M	
Operating Non-Labor	58.67%	52.36%	6.31%	
Total Operating Expenditures =	\$6.48 M	\$6.26 M	\$0.22 M	
	47.25%	45.66%	-1.59%	

We have expended approximately \$4.9M (44.09%) of our total operating salaries and benefits budget, which was under our year-to-date goal of \$5.0M (44.59%), under budget by approximately \$55K (1.10%).

We have expended approximately \$1.4M (52.36%) of the total Operating Supplies, Services, and Inter-fund expenditures, which was below our year-to-date goal of \$1.5M (58.67%), under expectations by approximately \$164K (6.31%).

Radio, LMR, and MCT Replacement Project Expenditures: As of May 2023, we have expended approximately \$3.3M (32.07%) of our total annual appropriation of \$10.2M.

Radio, LMR, & MCT Replacement Projects	Appropriation	YTD	Remaining	
Technical Projects	\$9.83 M	\$3.14 M	\$6.69 M	
	100.00%	31.95%	68.05%	
Nen Operating Labor	\$0.36 M	\$0.13 M	\$0.23 M	
Non-Operating Labor	100.00%	35.33%	64.67%	
Total Non-Operating Expenditures	\$10.18 M	\$3.27 M	\$6.92 M	
	100.00%	32.07%	67.93%	

<u>Other Capital Projects and Non-Operating Expenditures:</u> As of May 2023, we have expended approximately \$784K (30.14%) of our total annual appropriation of \$2.6M.

Other Non-Operating Expenditures	Appropriation	YTD	Remaining	
Technical Projects	\$2.52 M	\$0.78 M	\$1.73 M	
	100.00% 31.09%	31.09%	68.91%	
Non-Operating Supplies and Services	\$0.09 M	\$0.00 M	\$0.08 M	
Non-Operating Supplies and Services	100.00%	2.08%	97.92%	
Total Non-Operating Expenditures	\$2.60 M	\$0.78 M	\$1.82 M	
Total Non-Operating Expenditures	100.00%	30.14%	69.86%	

Reserves: No reserves have been used year-to-date.

<u>Risks</u>: A slowing economy, the cost impact from rising inflation, supply chain disruption, and the shortage of certain supplies and services pose the greatest risk to our revenues, primarily because Kitsap 911's main source of revenue is derived from taxable retail sales in Kitsap County. We will continue to monitor these and other risks over the coming months.



Monthly Financials for the Month Ended 05/31/2023

RITSAP											
Description	202	3 Annual		lay 2023	May 2023			Delta to Anr	nual Budget	Delta to YT	D Budget
Description	В	Budget	Expected Budget \$		Expected Budget %		y 2023 YTD	\$	%	\$	%
				F	Revenues						
Sales Tax 1	\$	6,613,461	\$	2,650,675	40.08%	\$	2,785,801	\$3,827,661	42.12%	\$135,125	105.10%
Sales Tax 2		6,613,461		2,650,675	40.08%		2,785,801	3,827,661	42.12%	135,125	105.10%
Telephone Excise Tax	:	2,613,822		1,105,848	42.31%		1,113,673	1,500,149	42.61%	7,825	100.71%
Other Revenues	:	2,974,311		1,258,362	42.31%		1,296,003	1,678,308	43.57%	37,640	102.99%
Total Revenues	\$1	8,815,055	\$	67,665,560	40.74%	\$	7,981,276	\$10,833,778	42.42%	\$315,716	104.12%
			C	Operati	ng Expen	dit	ures				
Operating Labor											
Salaries	\$	8,819,946	\$	3,907,915	44.31%	\$	3,650,849	\$5,169,098	41.39%	(\$257,066)	93.42%
Payroll Taxes		781,293		332,050	42.50%		308,197	473,096	39.45%	(23,852)	92.82%
Benefits	:	2,147,265		984,163	45.83%		948,251	1,199,014	44.16%	(35,912)	96.35%
Budgeted Attrition		(619,304)		(262,013)	42.31%		-	(619,304)	0.00%	262,013	0.00%
Total Labor	\$ 1	1,129,201	\$	4,962,114	44.59%	\$	4,907,297	\$6,221,904	44.09%	(\$54,818)	98.90%
Operating Supplies and Services											
Supplies	\$	359,082	\$	201,768	56.19%	\$	211,385	\$147,698	58.87%	\$9,616	104.77%
Professional Services		423,976		155,684	36.72%		263,203	160,773	62.08%	107,519	169.06%
Communications		287,950		124,279	43.16%		118,247	169,703	41.07%	(6,032)	95.15%
Travel		65,098		19,738	30.32%		8,428	56,671	12.95%	(11,310)	42.70%
Advertising		9,673		5,117	52.90%		1,566	8,107	16.19%	(3,551)	30.60%
Operating Rents/Leases		170,030		122,830	72.24%		120,590	49,440	70.92%	(2,240)	98.18%
Insurance		114,942		114,942	100.00%		95,195	19,747	82.82%	(19,747)	82.82%
Utilities		168,534		71,846	42.63%		78,226	90,308	46.42%	6,380	108.88%
Repairs & Maintenance		900,301		655,419	72.80%		440,856	459,445	48.97%	(214,563)	67.26%
Miscellaneous		92,478		49,180	53.18%		19,592	72,886	21.19%	(29,588)	39.84%
Total Supplies and Services		2,592,065		1,520,804	58.67%		1,357,286	\$1,234,779	52.36%	(\$163,517)	89.25%
Total Operating Expenditures	\$ 1	3,721,266	\$	6,482,918	47.25%	\$	6,264,583	\$7,456,683	45.66%	(\$218,335)	96.63%

Capital and Other Non-Operating Expenditures									
Radio, LMR, and MCT Replacement Projects									
\$ 9,827,857		\$ 3,139,850	\$6,688,007	31.95%					
356,021		125,786	230,236	35.33%					
-			-	0.00%					
10,183,878		3,265,636	\$6,918,243	32.07%					
ditures									
\$ 2,515,584		782,059	\$1,733,525	31.09%					
85,000		1,767	83,233	2.08%					
2,600,584		783,826	\$1,816,758	30.14%					
\$ 26,505,728		\$ 10,314,044	\$16,191,684	38.91%					
•	ects \$ 9,827,857 356,021 10,183,878 ditures \$ 2,515,584 85,000 2,600,584	ects \$ 9,827,857 356,021 10,183,878 ditures \$ 2,515,584 85,000 2,600,584	ects \$ 9,827,857 \$ 3,139,850 \$ 9,827,857 \$ 3,139,850 356,021 125,786 - - 10,183,878 3,265,636 ditures - \$ 2,515,584 782,059 85,000 1,767 2,600,584 783,826	ects \$ 9,827,857 \$ 3,139,850 \$ 6,688,007 356,021 125,786 230,236 - - - - 10,183,878 3,265,636 \$ 6,918,243 ditures - - - \$ 2,515,584 782,059 \$ 1,733,525 85,000 1,767 83,233 2,600,584 783,826 \$ 1,816,758	s 9,827,857 \$ 3,139,850 \$6,688,007 31.95% 356,021 125,786 230,236 35.33% - - 0.00% 10,183,878 3,265,636 \$6,918,243 32.07% ditures - - 0.00% \$ 2,515,584 782,059 \$1,733,525 31.09% 85,000 1,767 83,233 2.08% 2,600,584 783,826 \$1,816,758 30.14%				



Fund Balance Summary

t Fund Position	as of 05/31/2023
Temporary Investment Balance	\$ 6,624,945.98
Cash Balance	
Warrant Account	1,324,123.66
Payroll Account	614,050.44
Flex Spending Account	31,785.80
Petty Cash	400.00
Cash Subtotal	1,970,359.90
Total Cash and Cash Equivalents	8,595,305.88
Add: Outstanding Warrants	48,517.64
Less: Outstanding Receipts	(9,034.08)
Net Fund Position	\$ 8,634,789.44

Funds Committed for Capital and Non-Operating Projects As of May 2023

Funds Committed for Non-Operating Projects and Expenditures

Project	Total	A					
natah Flaar Draiaat Canaala Furnitura		Appropriated	Expenditures	Expenditures	Expenditures	Remaining	Resolution No.
spatch Floor Project - Console Furniture	\$ 500,000.00	\$ 500,000.00	\$-	\$-	\$-	\$ 500,000.00	2022-007
TV and Access Control Replacement	500,000.00	500,000.00	50,903.58	50,903.58	50,903.58	449,096.42	2023-001
S Hardware Replacement	300,000.00	300,000.00	-	-	-	300,000.00	2022-007
rver Roof Replacement	250,000.00	250,000.00	-	138,547.50	138,547.50	111,452.50	2022-007
place AV System	250,000.00	250,000.00	-	-	-	250,000.00	2022-007
Rail Infrastructure	200,000.00	200,000.00	206,762.63	206,762.63	206,762.63	(6,762.63)	2022-007
spatch Floor Project - Carpet	150,000.00	150,000.00	-	-	-	150,000.00	2022-007
spatch Floor Project - Soundproofing	150,000.00	150,000.00	-	-	-	150,000.00	2022-007
ove-up Module	100,000.00	100,000.00	-	-	-	100,000.00	2022-007
place Blue Truck	80,000.00	80,000.00	-	-	-	80,000.00	2022-002
rver Virtualization & Cyber Security	55,000.00	55,000.00	4,526.14	7,669.12	7,669.12	47,330.88	2022-002
ta Logging Software	50,000.00	50,000.00	-	-	-	50,000.00	2022-007
st Due Interface	50,000.00	50,000.00	-	-	-	50,000.00	2022-007
twork Security Analysis	50,000.00	50,000.00	-	-	-	50,000.00	2022-007
place Supervisor & Training Room PCs	23,000.00	23,000.00	-	-	-	23,000.00	2022-002
fice and MDM Replacement	20,000.00	20,000.00	-	-	-	20,000.00	2022-007
fsite Backup Enhancements	20,000.00	20,000.00	-	-	-	20,000.00	2022-007
tenna Repairs	20,000.00	20,000.00	-	-	-	20,000.00	2022-002
condary Edge Frontier Licenses	15,000.00	15,000.00	-	-	-	15,000.00	2022-007
	TV and Access Control Replacement S Hardware Replacement ver Roof Replacement place AV System Rail Infrastructure patch Floor Project - Carpet patch Floor Project - Soundproofing ve-up Module place Blue Truck ver Virtualization & Cyber Security ta Logging Software st Due Interface twork Security Analysis place Supervisor & Training Room PCs ice and MDM Replacement site Backup Enhancements tenna Repairs	TV and Access Control Replacement 500,000.00 S Hardware Replacement 300,000.00 S Hardware Replacement 250,000.00 ver Roof Replacement 250,000.00 place AV System 250,000.00 Rail Infrastructure 200,000.00 patch Floor Project - Carpet 150,000.00 patch Floor Project - Soundproofing 150,000.00 place Blue Truck 80,000.00 ve-up Module 100,000.00 place Blue Truck 80,000.00 ver Virtualization & Cyber Security 55,000.00 ta Logging Software 50,000.00 st Due Interface 50,000.00 work Security Analysis 50,000.00 place Supervisor & Training Room PCs 23,000.00 sice and MDM Replacement 20,000.00 site Backup Enhancements 20,000.00	TV and Access Control Replacement 500,000.00 500,000.00 S Hardware Replacement 300,000.00 300,000.00 S Hardware Replacement 250,000.00 250,000.00 ver Roof Replacement 250,000.00 250,000.00 place AV System 250,000.00 250,000.00 Rail Infrastructure 200,000.00 250,000.00 patch Floor Project - Carpet 150,000.00 150,000.00 patch Floor Project - Soundproofing 150,000.00 150,000.00 patch Floor Project - Soundproofing 100,000.00 100,000.00 place Blue Truck 80,000.00 80,000.00 ve-up Module 100,000.00 55,000.00 place Blue Truck 80,000.00 50,000.00 ver Virtualization & Cyber Security 55,000.00 50,000.00 ta Logging Software 50,000.00 50,000.00 st Logging Software 50,000.00 50,000.00 work Security Analysis 50,000.00 50,000.00 place Supervisor & Training Room PCs 23,000.00 23,000.00 sice and MDM Replacement 20,000.00 </th <th>TV and Access Control Replacement 500,000.00 500,000.00 500,000.00 S Hardware Replacement 300,000.00 300,000.00 - rver Roof Replacement 250,000.00 250,000.00 - place AV System 250,000.00 250,000.00 - Rail Infrastructure 200,000.00 200,000.00 206,762.63 patch Floor Project - Carpet 150,000.00 150,000.00 - ve-up Module 100,000.00 150,000.00 - place Blue Truck 80,000.00 80,000.00 - ve-up Module 100,000.00 55,000.00 - place Blue Truck 80,000.00 80,000.00 - ver Virtualization & Cyber Security 55,000.00 55,000.00 - ver Virtualization & Cyber Security 50,000.00 50,000.00 -</th> <th>TV and Access Control Replacement 500,000.00 500,000.00 50,903.58 50,903.58 S Hardware Replacement 300,000.00 300,000.00 - - rver Roof Replacement 250,000.00 250,000.00 - - place AV System 250,000.00 250,000.00 - - Rail Infrastructure 200,000.00 200,000.00 206,762.63 206,762.63 patch Floor Project - Carpet 150,000.00 150,000.00 - - patch Floor Project - Soundproofing 150,000.00 150,000.00 - - ve-up Module 100,000.00 100,000.00 - - - place Blue Truck 80,000.00 80,000.00 - - - ver Virtualization & Cyber Security 55,000.00 55,000.00 - - - ver Virtualization & Cyber Security 50,000.00 50,000.00 - - - ver Virtualization & Cyber Security 50,000.00 50,000.00 - - - ta Logging Software</th> <th>TV and Access Control Replacement 500,000.00 500,000.00 50,903.58 50,903.50 50,903.50 <th< th=""><th>TV and Access Control Replacement 500,000.00 500,000.00 50,903.58 50,903.58 50,903.58 50,903.58 449,096.42 S Hardware Replacement 300,000.00 300,000.00 - - - 300,000.00 rver Roof Replacement 250,000.00 250,000.00 - 138,547.50 138,547.50 111,452.50 place AV System 250,000.00 250,000.00 - - - 250,000.00 Rail Infrastructure 200,000.00 200,000.00 206,762.63 206,762.63 206,762.63 206,762.63 (6,762.63) patch Floor Project - Carpet 150,000.00 150,000.00 - - - 150,000.00 patch Floor Project - Soundproofing 150,000.00 150,000.00 - - - 160,000.00 place Blue Truck 80,000.00 80,000.00 - - - 80,000.00 ver Ufritualization & Cyber Security 55,000.00 55,000.00 - - - 80,000.00 st Due Interface 50,000.00 50,000.00</th></th<></th>	TV and Access Control Replacement 500,000.00 500,000.00 500,000.00 S Hardware Replacement 300,000.00 300,000.00 - rver Roof Replacement 250,000.00 250,000.00 - place AV System 250,000.00 250,000.00 - Rail Infrastructure 200,000.00 200,000.00 206,762.63 patch Floor Project - Carpet 150,000.00 150,000.00 - ve-up Module 100,000.00 150,000.00 - place Blue Truck 80,000.00 80,000.00 - ve-up Module 100,000.00 55,000.00 - place Blue Truck 80,000.00 80,000.00 - ver Virtualization & Cyber Security 55,000.00 55,000.00 - ver Virtualization & Cyber Security 50,000.00 50,000.00 -	TV and Access Control Replacement 500,000.00 500,000.00 50,903.58 50,903.58 S Hardware Replacement 300,000.00 300,000.00 - - rver Roof Replacement 250,000.00 250,000.00 - - place AV System 250,000.00 250,000.00 - - Rail Infrastructure 200,000.00 200,000.00 206,762.63 206,762.63 patch Floor Project - Carpet 150,000.00 150,000.00 - - patch Floor Project - Soundproofing 150,000.00 150,000.00 - - ve-up Module 100,000.00 100,000.00 - - - place Blue Truck 80,000.00 80,000.00 - - - ver Virtualization & Cyber Security 55,000.00 55,000.00 - - - ver Virtualization & Cyber Security 50,000.00 50,000.00 - - - ver Virtualization & Cyber Security 50,000.00 50,000.00 - - - ta Logging Software	TV and Access Control Replacement 500,000.00 500,000.00 50,903.58 50,903.50 50,903.50 <th< th=""><th>TV and Access Control Replacement 500,000.00 500,000.00 50,903.58 50,903.58 50,903.58 50,903.58 449,096.42 S Hardware Replacement 300,000.00 300,000.00 - - - 300,000.00 rver Roof Replacement 250,000.00 250,000.00 - 138,547.50 138,547.50 111,452.50 place AV System 250,000.00 250,000.00 - - - 250,000.00 Rail Infrastructure 200,000.00 200,000.00 206,762.63 206,762.63 206,762.63 206,762.63 (6,762.63) patch Floor Project - Carpet 150,000.00 150,000.00 - - - 150,000.00 patch Floor Project - Soundproofing 150,000.00 150,000.00 - - - 160,000.00 place Blue Truck 80,000.00 80,000.00 - - - 80,000.00 ver Ufritualization & Cyber Security 55,000.00 55,000.00 - - - 80,000.00 st Due Interface 50,000.00 50,000.00</th></th<>	TV and Access Control Replacement 500,000.00 500,000.00 50,903.58 50,903.58 50,903.58 50,903.58 449,096.42 S Hardware Replacement 300,000.00 300,000.00 - - - 300,000.00 rver Roof Replacement 250,000.00 250,000.00 - 138,547.50 138,547.50 111,452.50 place AV System 250,000.00 250,000.00 - - - 250,000.00 Rail Infrastructure 200,000.00 200,000.00 206,762.63 206,762.63 206,762.63 206,762.63 (6,762.63) patch Floor Project - Carpet 150,000.00 150,000.00 - - - 150,000.00 patch Floor Project - Soundproofing 150,000.00 150,000.00 - - - 160,000.00 place Blue Truck 80,000.00 80,000.00 - - - 80,000.00 ver Ufritualization & Cyber Security 55,000.00 55,000.00 - - - 80,000.00 st Due Interface 50,000.00 50,000.00

Subtotal Capital Projects \$ 2,783,000.00 \$ 2,783,000.00 \$ 262,192.35 \$ 403,882.83

\$ 403,882.83 \$ 2,379,117.17

Job	•	Ē	Estimated Project	Total Funds	Current Month	YTD	LTD	Budgeted Funds	Approved via
Code		Project	Total	Committed	Expenditures	Expenditures	Expenditures	Remaining	Resolution No.
58	LMR Replacement Project	5	\$ 39,000,000.00	\$ 4,000,000.00	\$ 2,623.69	\$ 3,372.21	\$ 3,372.21	\$ 3,996,627.79	2022-010
63	MCT Replacement		3,740,000.00	3,740,000.00	129,991.68	2,918,249.23	2,918,249.23	821,750.77	2022-010
57	Microwave System		2,000,000.00	2,000,000.00	29.00	344,014.38	342,855.03	1,657,144.97	2022-002
		Subtotal Non-Operating Projects	\$ 44,740,000.00	\$ 9,740,000.00	\$ 132,644.37	\$ 3,265,635.82	\$ 3,264,476.47	\$ 6,475,523.53	
	Tot	al Capital and Non-Operating Projects	\$ 47,523,000.00	\$ 12,523,000.00	\$ 394,836.72	\$ 3,669,518.65	\$ 3,668,359.30	\$ 8,854,640.70	

Funds Assigned As of May 2023

Job	Project		Total Funds	Current Month	YTD	LTD	Assigned Funds
Code	Project	Year Assigned	Assigned	Expenditures	Expenditures	Expenditures	Remaining
	Stabilization Fund	2023	\$ 2,188,277.00	\$-	\$-	\$-	\$ 2,188,277.00
	Microwave System (Equipment and Installation) - Cash Flow	2023	2,785,800.63	-	-	-	2,785,800.63
	Payroll Cashflow	2023	350,000.00	-	-	-	350,000.00
29	Unexpended Fire Alerting Project Funds	2022	128,192.11	-	-	265.84	127,926.27
26	Backup Center	2022	108,673.07	-	-	-	108,673.07
50	Simulcast Tuning	2022	13,125.00	-	-	-	13,125.00
		Total Assigned Funds	\$ 5,574,067.81	<u>\$</u> -	\$-	\$ 265.84	\$ 5,573,801.97

Kitsap 911 2023 Key Projects and Initiatives

		Technical Projects	Estimated					
Proj/T	ask#	Project/Initiative	Priority	Start	Completion	Status		
2019	1	Backup Center - develop plans to leverage remote 911 to provide a more geo-diverse backup	3	9/30/2022	TBD	In Progress		
2019	2	SUPPORT - RMS/JMS Replacement (Support KCIS)	3		6/30/2023	At Risk		
2019	3	Replace UPS	5	4Q 2022	TBD	In Progress		
2020	4	Evaluate feasibility of bringing all IT functions in house	4					
2020	5	Evaluate how to manage incoming data and media (NG911, Cameras, etc.)	3			Pending		
2021	6	Closest Fire Unit Dispatch- Changing Gears Deployments	2	6/1/2021	Q4 2024	Delayed Start - In Progress		
2022	7	Replace inventory/asset management software	4	9/30/2022	Q1 2023	Complete+		
2022	8	Complete 10-year TSG Staffing Analysis	2	12/28/2022	Q2 2023	In Progress		
2022	9	Security System Replacement	2	4Q 2022	Q3 2023	In Progress		
2022	10	Replace Kitsap 911 Roof	3	1/16/2023	Q1 2023	Complete+		
2022	11	Replace Blue Truck	4	11/1/2022	Q3 2023	At Risk		
2022	12	MCT Replacement	1	10/19/2022	Q2 2023	In Progress		
2022	13	Cad to Cad Interface with South Sound 911	2	Q3 2022	Q4 2023	In Progress		
2023	14	Data Logging Software	3	Q2 2023	Q4 2023	In Progress		
2023	15	Office and MDM Replacement	3	1/15/2023	Q2 2023	In Progress		
2023	16	Upgrade Accounting Software	4	Q4 2022	Q1 2023	Complete+		
2023	17	Secondary Edge Frontier License	3	Q3 2023	TBD	Not Started		
2023	18	Improve redundancy of VX Rail Infrstructure	3	4/1/2023	Q4 2023	22 In Progress		

Proj/T	ask#	Project/Initiative		Start	Completion	Status
2023	19	Offsite Backup Enhancements	3	Q2 2023	Q4 2024	In Progress
2023	20	Network Security Analysis	3	Q3 2023	Q4 2023	Not Started
2023	21	First Due Interface for Edge Frontier	4	Q4 2023	TBD	Not Started
2023	22	Move Up Module	4			Pending
2023	23	Replace AV System	4	Q4 2023	TBD	Not Started
2023	24	Dispatch Floor Project - Carpet	3	Q4 2023	TBD	Not Started
2023	25	Dispatch Floor Project - Soundproofing	3	Q4 2023	TBD	Not Started
2023	26	Dispatch Floor Project - Console Furniture	2	Q4 2023	TBD	Not Started
2023	27	Support Fire Service Efforts to Improve EMS Wait times with SMMC	3	Q1 2023	TBD	In Progress